

14.03.2014

Product Specification

GENERAL SPECIFICATION

MODULE NO. :

DE 122 - SERIES

CUSTOMER P/N

VERSION NO.	CHANGE DESCRIPTION	DATE
0	ORIGINAL VERSION	06.12.2001
1	CHANGED MODEL TYPES	27.01.2005
1.1	ADD MODEL	14.03.2014

PREPARED BY: MH APPROVED BY: MH DATE: 14.03.2014 DATE: 14.03.2014

CONTENTS

1.	GENERAL FEATURES	-2
2.	ORDERING INFORMATION	2
3.	MODEL TYPES	2
4.	MECHANICAL SPECIFICATIONS	. 3
5.	PIN ASSIGNMENT	3
6.	ELECTRICAL AND PHYSICAL PROPERTIES	4
7.	APPLICATION NOTE	4
8.	SEGMENT DEFINITION	4
9.	CONNECTING LCDs	-5
10.	SOLDER CONDITIONS FOR LCD WITH FIXED PINS	-5
11.	CLEANING OF LCDs	5
12.	HANDLING PRECAUTIONS	- 5

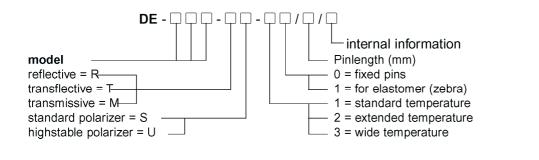
DE 122 – SERIES

1. GENERAL FEATURES

Display Elektronik GmbH is specialized in LCD-products.

- There is a wide range of standard lcd-panels. Most of them are available from stock.
- Most of our standard panels operate within the extended temperature range (-20° C to $+70^{\circ}$ C).
- For the static types the Vlcd is ready for 3 Volt, like shown in the following table. For most of our multiplexed standard panels we offer a 3Volt and a 5Volt model.
- Most panels are available in reflective and transflective version.
- In general we offer a standard pinlength from stock. Pls ask us in case you want a different pinlength. For the LCD-panels without pins we also offer elastomeric connectors (zebras).
- For outdoor applications we offer suitable LCD-displays with extreme wide temperature range and UV-stability etc...

2. ORDERING INFORMATION



Example:

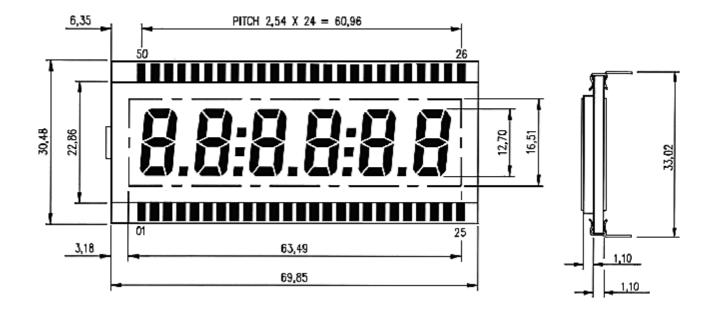
DE-113-RS-10/7,5 LCD 3¹/₂ digits Digit height 12.7 mm Reflective Standard polarizer Standard temperature Fixed pins Pinlength 7.5 mm

3. MODEL TYPES

Our actual model types are:

MODEL	POLARIZER	POLARIZER	OPERATING	PIN	VIEWING	OPERATING	VOLTAC
NAME	MODE	ТҮРЕ	TEMPERATURE	LENGTH	DIRECTION	VOLTAGE	MODE
DE 122-RS-20/6,35	reflective	standard	-20°C +70°C	6,35	6° clock	3-5 Volt	static
DE 122-TU-20/12,2	transflective	high-stabile	-20°C +70°C	12,2	6° clock	3-5 Volt	static
DE 122-TU-30/12,2	transflective	high-stabile	-40°C +90°C	12,2	6° clock	3-5 Volt	static

4. MECHANICAL SPECIFICATIONS



5. PIN ASSIGNMENT

SEG.	6A	6F	6G	58	5A .	5F	5G	COL2	4B	4A	4F	4G	ЗB	ЗA	3F	3G	COL1	2B	2A	2F	2G	1B	1A	1F	1G
PIN₽	26	27	28	29	30	31	32	33	34	35	36	37	38	39	40	41	42	43	44	45	46	47	48	49	50
SEG.	BP	1E	1D	10	DP1	2E	20	20	DP2	3E	30	3C	DP3	4E	4D	4C	DP4	5E	5D	5C	DP5	6E	6D	6C	68
PIN₽	1	2	3	4	5	6	7	8	9	10	11	12	13	14	15	16	17	18	19	20	21	22	23	24	25

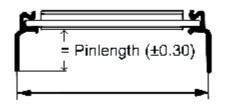
DE 122 – SERIES

Product Specification

6. ELECTRICAL AND PHYSICAL PROPERTIES

At an ambient temperature	Standa	ard tempe	rature	Extend	ed tempe	rature	Wide to			
of 25°C	min.	typ.	max.	min.	typ.	max.	min.	typ.	max.	Unit
Operating voltage		3			3			5		V
Driving frequency	30	32	100	30	32	100	30	32	100	Hz
Current consumption		1,0	2,0		1,0	2,0		1,0	2,0	µA/cm [*]
DC-voltage allowance			50			50			50	mV
Response time (t _{on} + t _{off})		440			440				450	ms
Operating temperature	-10		60	-20		70	-40		90	°C
Storage temperature	-20		65	-40		90	-40		90	°C
Lifetime					100 000					h

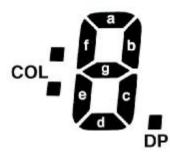
7. APPLICATION NOTE



Distance of pinrow to pinrow = glass-size +2.54 mm

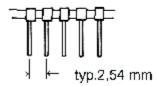
8. SEGMENT DEFINITION

7 SEGMENT



DIL-Pins

Pinlength = Distance between rear side of LCD to end of pin



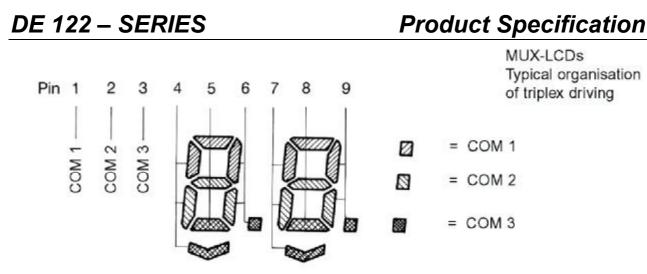
Ø hole in PCB typ. 1,0 mm

14 SEGMENT



16 SEGMENT





Digits to be counted from left to right.

9. CONNECTING LCDs

- Fixed pins have a typical pitch of 2,54mm. (Pls refer to mechanical specification).
- LCD for elastomeric connectors (zebras) may have thighter pitches. Please regard tolerances and pitch of elastomer connector.

10. SOLDER CONDITIONS FOR LCD WITH FIXED PINS

	min.	typ.	max.
Solder temperature	t.b.d.	~ 235°C	260°C
Solder duration	t.b.d.	2 seconds	5 seconds
Distance to glass substrate	4mm	6mm	t.b.d.

t.b.d. – to be discussed !

11. CLEANING OF LCDs

- LCDs have a protective foil on top of the front glass. This foil should be removed at the latest possible stage.
- If there is a need of cleaning, you may use freon or alcohol with a soft fabric, as front polarizers are sensitive to physical damage.
- Pls also note this protective foil on the rear side, in case you use transflective model-types.
- Do not use ultrasonic for cleaning of PCB once LCD is soldered.

DE 122 – SERIES

12. HANDLING PRECAUTIONS

- As polarizers of LCD (front and rear-side) are sensitive, they must be handled with care.
- DC Voltage or drive voltage higher than specified voltage will decrease the lifetime of the liquid crystal display panel.
- If any fluid leaks out of a damaged glass cell, wash off any human part that comes into contact with soap and water. Never swallow the fluid. The toxicity is low, but caution should exercised at all times.
- LCD is made up of glass, organic sealant, organic fluid and polymer based polarizers. The following precautions should be taken when handling:

Keep the temperature within range for use and storage. Excessive temperature and humidity

could cause polarization degredation, polarizer peel-off or bubble generation. When storage for

a long period over 40°C is required, the relative humidity should be kept below 60%.