

DIP Switch Series

KLS7-KL-SMT Type DIP Switch Series

SPECIFICATIONS

Mechanical life: 2000 operations per switch

Operation Force : ≤9.8N max.

Stroke:2.0mm

Operation Temp:-20°C~+70°C

Electrical life: 2000 operations per switch-24 VDC, 25mA

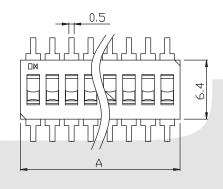
Contact Resistance: 50m max. at initial Non-Switching Rating: 100mA, 50VDC Switching Rating: 25mA, 24VDC Circuit: Single pole single throw

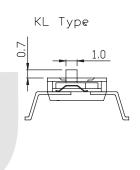
Soldering and Cleaning Processes

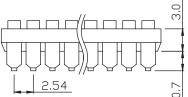
Keep all switch contacts in their "OFF" position for all operations



Model No.	No. Pos.	Α
KL-02	2	6.02
KL-03	3	8.56
KL-04	4	11.10
KL-05	5	13.64
KL-06	6	16.18
KL-07	7	18.72
KL-08	8	21.26
KL-09	9	23.86
KL-10	10	26.34
KL-12	12	31.42

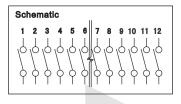


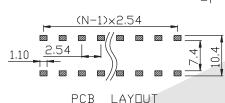






KLR Type





ORDER INFORMATION

